

# **DEMOPOLIS CITY**

SCHOOL SYSTEM SNAPSHOT: 2020 EDITION\*
P.O. Drawer 759 | Demopolis, AL 36732 | (334) 289-1670

Superintendent Board Members Kyle Kallhoff

Conrad Murdock, Carolyn W. Moore, James H. Hurst, Jr., Olen Kerby, Floy M. Mayberry

## By the Numbers

	Schools <sup>1</sup>	4
Ų,	Students/ADM <sup>2</sup>	2,28
×	Free & Reduced Lunch	56%
	Community Eligibility Program	43%
	Number of Route Buses <sup>3</sup> State-Funded Buses <sup>4</sup>	_
	Students Bused	
Å	Full-Time Employees  Teachers	_
	Principals/ Assistant Principals	8
	Counselors	5
	Librarians	4
	Other Certified Employees	4
	Support Personnel	80

<sup>&</sup>lt;sup>1</sup> Schools with enrollment, including Alternative and Career Technical Education



\$1,450,612

Cost of One Month's Operation 5

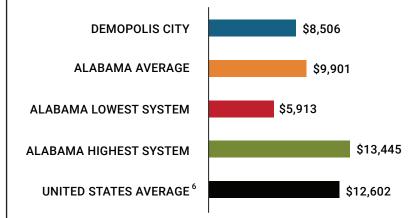


2.96

Number of Months Reserve Balance

# **Compare Your School System**

**Total Per-Pupil Expenditures (PPE)** 



# **Demopolis City**

**Per Pupil Expenditures** 

Federal PPE Rank 90
State PPE Rank 136
Local PPE Rank 86



Per Pupil Expenditures among 137 systems

OVERALL SYSTEM RANK 133

<sup>&</sup>lt;sup>2</sup> Average Daily Membership

 $<sup>^{\</sup>rm 3}$  Data collected in FY16 and used for FY18 funding

 $<sup>^{\</sup>rm 4}$  Percent of school system bus fleet renewal eligible for state funding

<sup>&</sup>lt;sup>5</sup> Calculation excludes Transportation Fleet Renewal and Public School Fund Capital Outlay

 $<sup>^{\</sup>rm 6}$  2017-2018 NEA Rankings of the States

## **School System Revenue**

#### How was your school system funded?1

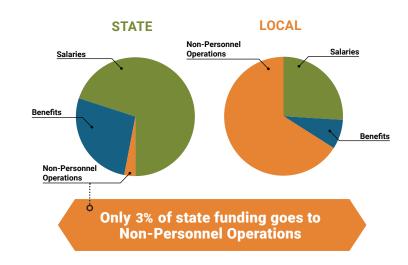


#### **School System Spending**

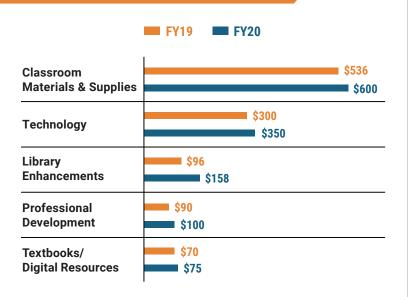
How did your school system spend state & local dollars?

	STATE SPENDING <sup>2,3</sup>	LOCAL SPENDING <sup>2</sup>
Salaries	\$9,253,511	\$1,066,468
Benefits	\$3,609,541	\$314,346
Non-Personnel Operations	\$406,148	\$2,685,851
TOTAL	\$13,269,200	\$4,066,665

Revenues and expenditures may contain nominal variances



## **Instructional Support**



## **Educational Advancement** & Technology Fund



<sup>4</sup>These one-time supplemental funds may be used for repairs and deferred maintenance, classroom instructional supplies, insurance for facilities, transportation, technology and school safety measures.

### **System Debt**

TOTAL DEBT<sup>5</sup> **DEBT PER STUDENT** \$5,882,051 \$2,576

<sup>5</sup>The debt totals in system audit reports may differ due to audit adjustments



Sally Smith, J.D. **Executive Director** 

Lissa Tucker, J.D. Director of Government Relations 43 South Jackson Street Montgomery, Alabama 36104

1-800-562-0601 | AlabamaSchoolBoards.org



<sup>&</sup>lt;sup>2</sup> Does not include debt service or capital outlay

<sup>3</sup> Includes 10-mill match